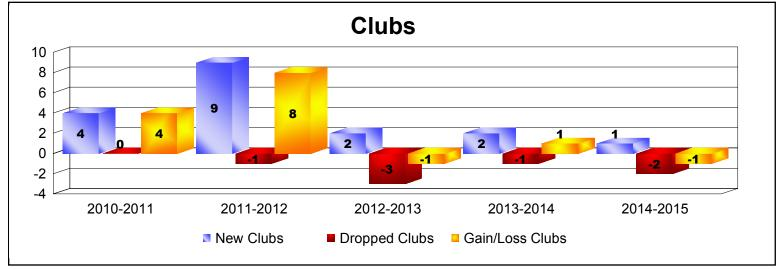
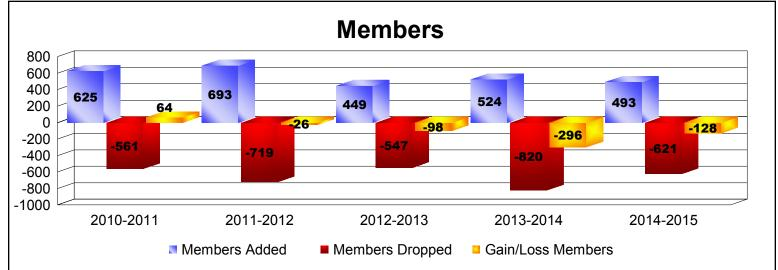
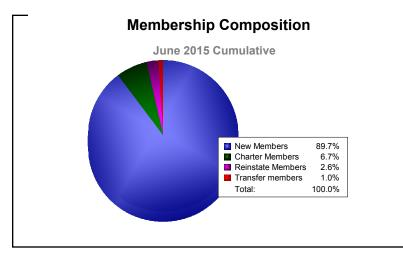
District 356 F

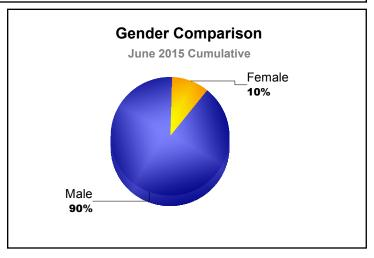
As of June 2015 Cumulative

Year	New Clubs	Dropped Clubs	Gain/ Loss Clubs	New Members	Charter Members	Reinstate Members	Transfer Members	Total Member Added	Total Members Dropped	Gain/ Loss Members
2010-2011	4	0	4	509	103	11	2	625	-561	64
2011-2012	9	-1	8	398	275	17	3	693	-719	-26
2012-2013	2	-3	-1	375	65	6	3	449	-547	-98
2013-2014	2	-1	1	463	52	9	0	524	-820	-296
2014-2015	1	-2	-1	442	33	13	5	493	-621	-128
Average	4	-1	2	437	106	11	3	557	-654	-97









MBR0065 Page 1 of 1 7/23/2015 9:11:04AM